IRON DOORS



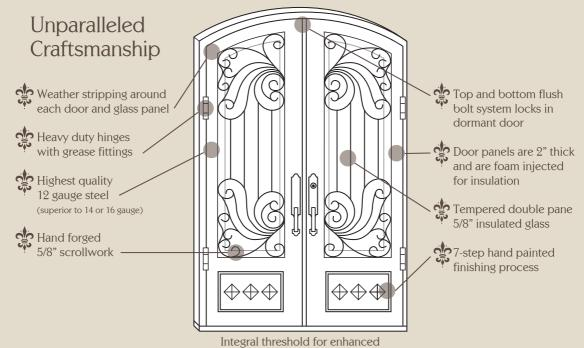
Elegant Entryways VOLUME VI

Classical artisan-crafted wrought iron doors for the American dream home.



In Stock Iron Doors Affordable. Ship in 2-3 days.

From Iron Doors Unlimited, the leader in residential wrought iron doors, artisan-crafted designs for every architectural style – hand forged and hand finished from the highest quality 12-gauge steel with decorative, tempered glass. Iron doors organically add interest, while offering unprecedented options for: Beauty. Durability. Affordability. Security. Ready for immediate shipment from our warehouses. Most doors can be installed in less than a day for a lifetime of enjoyment.



strength and weatherproofing.

10 year warranty on parts 5 year warranty on finish 1 year warranty on glass



Iron Doors Unlimited's doors are TAS tested, Florida Velocity Hurricane Zone rated #17218. These doors may be purchased through IDU's Custom Door program. In-stock IDU doors are DP-50 rated. More information about door testing and ratings can be found at www.IronDoorsUnlimited.com/Rating

Bella Luce™

Introducing Bella Luce - a fixed glass

true divided five-lite door, and a handsome design choice for stunning entrances. Simple, clean lines create a natural transition from outside to inside.

Perfect for architectural styles from Contemporary to Craftsman to Cottage.

-m-

Stocked in Oil Rubbed Bronze Finish and Sandblast Glass.

The Bella Luce has fixed, non operable glass to complete the simple clean lines of this style.

m



Item #	Double (D) Single (S)	Size	Hand Swing	Тор	Jamb Depth	Jamb Thickness	Rough Opening
IE4097RSLS	S	40" x 97.5"	Right	Square	6″	2″	41" x 98"
IE4097LSLS	S	40" x 97.5"	Left	Square	6″	2″	41" x 98"
IE4697RSLS	S	46" x 97.5"	Right	Square	6″	2″	47" x 98"
IE4697LSLS	S	46" x 97.5"	Left	Square	6″	2″	47" x 98"





Artigiano™

Introducing Artigiano – with the simple styling of simulated divided lite (SDL) glass. This classic and versatile design complements many architectural styles – especially Arts and Crafts, Mission and Craftsman.

m

Stocked in Oil Rubbed Bronze Finish and Clear Glass.

Glass opens independently of doors for easy cleaning and ventilation.

_	m-	-

Item #	Double (D) Single (S)	Size	Hand Swing	Тор	Jamb Depth	Jamb Thickness	Rough Opening
IN3781RSLC	S	37.5" x 81.5"	Right	Square	4 9/16"	1″	38.5" x 82"
IN3781LSLC	S	37.5" x 81.5"	Left	Square	4 9/16"	1″	38.5" x 82"
IN4697RELC	S	46" x 97.5"	Right	Eyebrow	6″	2″	47" x 98"
IN4697LELC	S	46" x 97.5"	Left	Eyebrow	6″	2″	47" x 98"
IN4697RSLC	S	46" x 97.5"	Right	Square	6"	2″	47" x 98"
IN4697LSLC	S	46" x 97.5"	Left	Square	6″	2″	47" x 98"
IN6281RSLC	D	62" x 81.5"	Right	Square	6″	2″	63" x 82"
IN6281LSLC	D	62" x 81.5"	Left	Square	6″	2″	63" x 82"
IN6297RSLC	D	62" x 97.5"	Right	Square	6"	2″	63" x 98"
IN6297LSLC	D	62" x 97.5"	Left	Square	6″	2″	63" x 98"
IN6297RELC	D	62" x 97.5"	Right	Eyebrow	6″	2″	63" x 98"
IN6297LELC	D	62" x 97.5"	Left	Eyebrow	6″	2″	63" x 98"
IN7497RELC	D	74" x 97.5"	Right	Eyebrow	6″	2″	75" x 98"
IN7497LELC	D	74" x 97.5"	Left	Eyebrow	6″	2″	75" x 98"
IN7497RELC-8	3 D	74" x 97.5"	Right	Eyebrow	8″	2″	75" x 98"
IN7497LELC-8	B D	74" x 97.5"	Left	Eyebrow	8″	2″	75" x 98"



Luce Lattice[™]

Introducing Luce Lattice, a beautiful woven pattern with hammered edges. This 3/4 lite door is perfect for not just inspired entryways, but also customizing options for wine cellars, pantries and newer trends, such as pub doors.



Stocked in Oil Rubbed Bronze Finish and Watercube Glass.

Prices include threshold, sweeps, glass, weather stripping and door jamb. Does not include handles.

m





Item #	Double (D) Single (S)	Size	Hand Swing	Тор	Jamb Depth	Jamb Thickness	Rough Opening
IL3781RSLW	S	37.5" x 81.5"	Right	Square	4 9/16"	1″	38.5" x 82"
IL3781LSLW	S	37.5" x 81.5"	Left	Square	4 9/16"	1″	38.5" x 82"
IL4097RSLW	S	40" x 97.5"	Right	Square	6"	2″	41" x 98"
IL4097LSLW	S	40" x 97.5"	Left	Square	6"	2″	41" x 98"
IL4697RELW	S	46" x 97.5"	Right	Eyebrow	6"	2″	47" x 98"
IL4697LELW	S	46" x 97.5"	Left	Eyebrow	6"	2″	47" x 98"
IL6297RSLW	D	62" x 97.5"	Right	Square	6"	2″	63" x 98"
IL6297LSLW	D	62" x 97.5"	Left	Square	6″	2″	63" x 98"
IL6297RELW	D	62" x 97.5"	Right	Eyebrow	6″	2″	63" x 98"
IL6297LELW	D	62" x 97.5"	Left	Eyebrow	6″	2″	63" x 98"
IL7497RELW	D	74" x 97.5"	Right	Eyebrow	6″	2″	75" x 98"
IL7497LELW	D	74" x 97.5"	Left	Eyebrow	6″	2"	75" x 98"



Hammered edges



Luce Lattice kickplate detail



Orleans™

With the iconic fleur-de-lis, this Florentine classic is reinterpreted handsomely in hand-twisted scrollwork in the sophisticated Orleans – for a design statement that complements diverse architectural styles across the country.

m

Stocked in Oil Rubbed Bronze Finish and Watercube Glass.

Many styles are available in different shapes than you see. Refer to "top" in each item description to see all shapes available.

m

ltem #	Double (D) Single (S)	Size	Hand Swing	Тор	Jamb Depth	Jamb Thickness	Rough Opening
	<u>g</u> (-)		y				
IO3781RSLW	S	37.5" x 81.5"	Right	Square	4 9/16"	1″	38.5" x 82"
IO3781LSLW	S	37.5" x 81.5"	Left	Square	4 9/16"	1″	38.5" x 82"
IO3882RELW	S	38" x 82"	Right	Eyebrow	6″	1″	39" x 82.5"
IO3882LELW	S	38" x 82"	Left	Eyebrow	6″	1″	39" x 82.5"
IO3897RELW	S	38" X 97.5"	Right	Eyebrow	6″	1″	39" x 98"
IO3897LELW	S	38" X 97.5"	Left	Eyebrow	6″	1″	39" x 98"
IO4097RSLW	S	40" x 97.5"	Right	Square	6″	2″	41" x 98"
104097LSLW	S	40" x 97.5"	Left	Square	6″	2″	41" x 98"
IO4697RELW	S	46" x 97.5"	Right	Eyebrow	6″	2″	47" x 98"
IO4697LELW	S	46" x 97.5"	Left	Eyebrow	6″	2″	47" x 98"
IO4697RELW-	8 S	46" x 97.5"	Right	Eyebrow	8″	2″	47" x 98"
IO4697LELW-8	8 S	46" x 97.5"	Left	Eyebrow	8″	2″	47" x 98"
IO4697RSLW	S	46" x 97.5"	Right	Square	6"	2″	47" x 98"
IO4697LSLW	S	46" x 97.5"	Left	Square	6"	2″	47" x 98"
IO6282RELW	D	62" x 82"	Right	Eyebrow	6"	2″	63″x82.5″
IO6282LELW	D	62" x 82"	Left	Eyebrow	6"	2″	63″x82.5″
IO6297RELW	D	62" x 97.5"	Right	Eyebrow	6"	2″	63" x 98"
IO6297LELW	D	62" x 97.5"	Left	Eyebrow	6"	2″	63" x 98"
IO6297RELW-	8 D	62" x 97.5"	Right	Eyebrow	8″	2″	63" x 98"
IO6297LELW-	8 D	62" x 97.5"	Left	Eyebrow	8″	2″	63" x 98"
IO7497RELW	D	74" X 97.5"	Right	Eyebrow	6″	2″	75" x 98"
IO7497LELW	D	74" X 97.5"	Left	Eyebrow	6"	2″	75" x 98"
IO7497RELW-	8 D	74" X 97.5"	Right	Eyebrow	8"	2″	75" x 98"
IO7497LELW-	8 D	74" X 97.5"	Left	Eyebrow	8″	2"	75" x 98"



Armonia[™]

Timeless, serene, balanced, this simple hand-hammered scrollwork of Armonia features a full lite design for maximum light – and works harmoniously with scores of architectural motifs.



Stocked in Oil Rubbed Bronze Finish and Watercube Glass.

Industry leading inventory commitment for just in time availability. Most doors ship within 3 days to work with your construction schedule. See real time inventory at www.irondoorsunlimited.com





	Double (D)		Hand		Jamb	Jamb	Rough
Item #	Single (S)	Size	Swing	Тор	Depth	Thickness	Opening
IA3781RSLW	S	37.5" x 81.5"	Right	Square	4 9/16"	1″	38.5" x 82"
IA3781LSLW	S	37.5" x 81.5"	Left	Square	4 9/16"	1″	38.5" x 82"
IA4097RSLW	S	40" x 97.5"	Right	Square	6"	2″	41" x 98"
IA4097LSLW	S	40" x 97.5"	Left	Square	6"	2″	41" x 98"
IA4697RSLW	S	46" x 97.5"	Right	Square	6″	2″	47" x 98"
IA4697LSLW	S	46" x 97.5"	Left	Square	6"	2″	47" x 98"
IA4697RSLW-8	3 S	46" x 97.5"	Right	Square	8″	2″	47" x 98"
IA4697LSLW-8	3 S	46" x 97.5"	Left	Square	8″	2″	47" x 98"
IA6281RSLW	D	62" x 81.5"	Right	Square	6"	2″	63" x 82"
IA6281LSLW	D	62" x 81.5"	Left	Square	6"	2″	63" x 82"
IA6297RSLW	D	62" x 97.5"	Right	Square	6"	2″	63" x 98"
IA6297LSLW	D	62" x 97.5"	Left	Square	6"	2″	63" x 98"
IA6297RSLW-8	3 D	62" x 97.5"	Right	Square	8″	2″	63" x 98"
IA6297LSLW-8	3 D	62" x 97.5"	Left	Square	8″	2″	63" x 98"
IA7497RSLW	D	74" x 97.5"	Right	Square	6"	2″	75" x 98"
IA7497LSLW	D	74" x 97.5"	Left	Square	6"	2″	75" x 98"
IA7497RSLW-8	3 D	74" x 97.5"	Right	Square	8″	2″	75" x 98"
IA7497LSLW-8	3 D	74" x 97.5"	Left	Square	8″	2"	75" x 98"



Mara Marea[™]

Mesmerizing as the ebb and flow

of morning tides, Mara Marea is an Eyebrow top, ¾ lite hand forged beauty. With its sweepingly intricate design, it is versatile for dream homes from sea to shining sea.



Stocked in Oil Rubbed Bronze Finish and Rain Glass.

Visit our gallery of images at irondoorsunlimited.com/gallery or connect to us through one of our social media outlets at Facebook or Houzz.

m

Item #	Double (D) Single (S)	Size	Hand Swing	Тор	Jamb Depth	Jamb Thickness	Rough Opening
IM4082RELR	S	40'' x 82''	Right	Eyebrow	6"	2″	41" x 82.5"
IM4082LELR	S	40'' x 82''	Left	Eyebrow	6″	2″	41" x 82.5"
IM4097RELR	S	40" x 97.5"	Right	Eyebrow	6"	2″	41"x 98"
IM4097LELR	S	40" x 97.5"	Left	Eyebrow	6"	2″	41"x 98"
IM4097RELR-	8 S	40" x 97.5"	Right	Eyebrow	8″	2″	41"x 98"
IM4097LELR-8	3 S	40" x 97.5"	Left	Eyebrow	8″	2″	41"x 98"
IM6282RELR	D	62" x 82"	Right	Eyebrow	6″	2″	63" x 82.5"
IM6282LELR	D	62" x 82"	Left	Eyebrow	6"	2″	63" x 82.5"
IM6297RELR	D	62" x 97.5"	Right	Eyebrow	6"	2″	63" x 98"
IM6297LELR	D	62" x 97.5"	Left	Eyebrow	6"	2″	63" x 98"
IM6297RELR-	8 D	62" x 97.5"	Right	Eyebrow	8″	2″	63" x 98"
IM6297LELR-8	3 D	62" x 97.5"	Left	Eyebrow	8″	2″	63" x 98"
IM7497RELR	D	74" x 97.5"	Right	Eyebrow	6″	2″	75″ x 98″
IM7497LELR	D	74" x 97.5"	Left	Eyebrow	6″	2″	75" x 98"
IM7497RELR-	8 D	74" x 97.5"	Right	Eyebrow	8″	2″	75″ x 98″
IM7497LELR-8	3 D	74" x 97.5"	Left	Eyebrow	8″	2″	75" x 98"



Fero Fiore[™]

Robust and delicate, the intricately detailed floral scrollwork and sweeping monastic arches of Fero Fiore make it one of our most popular Radius top doors (3/4 lite).

m

Stocked in Oil Rubbed Bronze Finish and Clear Glass.

All doors undergo a thorough 25 point inspection by our team before they are boxed and crated to insure your door arrives installation ready.

-m





	Double (D)		Hand		Jamb	Jamb	Rough
Item #	Single (S)	Size	Swing	Тор	Depth	Thickness	Opening
IFF6297RRLC	D	62" x 97.5"	Right	Radius	6″	2″	63" x 98"
IFF6297LRLC	D	62" x 97.5"	Left	Radius	6″	2″	63" x 98"
IFF6297RRLC-	8 D	62" x 97.5"	Right	Radius	8″	2″	63" x 98"
IFF6297LRLC-	B D	62" x 97.5"	Left	Radius	8″	2″	63" x 98"
IFF7497RRLC	D	74" x 97.5"	Right	Radius	6″	2″	75" x 98"
IFF7497LRLC	D	74" x 97.5"	Left	Radius	6″	2″	75" x 98"
IFF7497RRLC-	8 D	74" x 97.5"	Right	Radius	8″	2″	75" x 98"
IFF7497LRLC-8	8 D	74" x 97.5"	Left	Radius	8″	2″	75" x 98"



Fero Fiore kick plate detail.



Fero Fiore stocked in Clear glass.



Vita Francese™

From the heart of the Provence countryside, old world rustic elegance comes home to American landscapes with Vita Francese. This Straight Top, ¾ Lite door showcases a boldly romantic scrollwork motif to work with architectural styles from rustic to traditional.



Stocked in Oil Rubbed Bronze Finish and Sandblast Glass.

- For 2x4 construction, a 6" jamb is suggested.
- For 2x6 construction, a 8" jamb is suggested.

• Our 4 9/16 jamb can be used for remodel projects or new construction with the addition of brick molding.

	Double (D)		Hand		Jamb	Jamb	Rough
Item #	Single (S)	Size	Swing	Тор	Depth	Thickness	Opening
IV3781RSLS	S	37.5" x 81.5"	Right	Square	4 9/16"	1″	38.5" x 82"
IV3781LSLS	S	37.5" x 81.5"	Left	Square	4 9/16"	1″	38.5" x 82"
IV4097RSLS	S	40" x 97.5"	Right	Square	6"	2″	41" x 98"
IV4097LSLS	S	40" x 97.5"	Left	Square	6″	2″	41" x 98"
IV4697RSLS	S	46" x 97.5"	Right	Square	6″	2″	47" x 98"
IV4697LSLS	S	46" x 97.5"	Left	Square	6″	2″	47" x 98"
IV4697RSLS-8	S S	46" x 97.5"	Right	Square	8″	2″	47" x 98"
IV4697LSLS-8	S	46" x 97.5"	Left	Square	8″	2″	47" x 98"
IV6281RSLS	D	62" x 81.5"	Right	Square	6″	2″	63" x 82"
IV6281LSLS	D	62" x 81.5"	Left	Square	6″	2″	63" x 82"
IV6297RSLS	D	62" x 97.5"	Right	Square	6"	2″	63" x 98"
IV6297LSLS	D	62" x 97.5"	Left	Square	6″	2″	63" x 98"
IV6297RSLS-8	B D	62" x 97.5"	Right	Square	8″	2″	63" x 98"
IV6297LSLS-8	D	62" x 97.5"	Left	Square	8″	2″	63" x 98"
IV7497RSLS	D	74" X 97.5"	Right	Square	6″	2″	75" x 98"
IV7497LSLS	D	74" X 97.5"	Left	Square	6″	2"	75" x 98"



Concord[™]

Soaring lines with a simple arched silhouette defines this classic and almost cathedral-like character of Radius-top Concord. This ¾ lite door is graciously at home in entryways across America, showcased against stone, brick, stucco and timber frame.



Stocked in Oil Rubbed Bronze Finish and Watercube Glass.

All doors are individually hand crafted with quality in mind, to ensure a lifetime of enjoyment.






	Double (D)		Hand		Jamb	Jamb	Rough
Item #	Single (S)	Size	Swing	Тор	Depth	Thickness	Opening
IC4097RRLW	S	40" x 97.5"	Right	Radius	6"	2″	41" x 98"
IC4097LRLW	S	40" x 97.5"	Left	Radius	6″	2″	41" x 98"
IC4697RSLW	S	46" x 97.5"	Right	Square	6″	2″	47" x 98"
IC4697LSLW	S	46" x 97.5"	Left	Square	6″	2″	47" x 98"
IC4697RRLW	S	46" x 97.5"	Right	Radius	6″	2″	47" x 98"
IC4697LRLW	S	46" x 97.5"	Left	Radius	6″	2″	47" x 98"
IC6297RRLW	D	62" x 97.5"	Right	Radius	6″	2″	63" x 98"
IC6297LRLW	D	62" x 97.5"	Left	Radius	6″	2″	63" x 98"
IC7497RRLW	D	74" X 97.5"	Right	Radius	6″	2″	75" x 98"
IC7497LRLW	D	74" X 97.5"	Left	Radius	6″	2″	75" x 98"



Glass opens independently of door.



Watercube Glass close-up.



$Flusso^{TM}$

Tuscan country influences define this remarkably fluid scrollwork. Flusso showcases an organic sweeping design, wild as the river, in an Eyebrow Top, full lite door.

m

Stocked in Oil Rubbed Bronze Finish and Watercube Glass.

More standard sizes stocked in all designs for more retrofit situations.

m

In Stock

Item #	Double (D) Single (S)	Size	Hand Swing	Тор	Jamb Depth	Jamb Thickness	Rough Opening
IF4082RELW	S	40" x 82"	Right	Eyebrow	6″	2″	41" x 82.5"
IF4082LELW	S	40" x 82"	Left	Eyebrow	6″	2″	41" x 82.5"
IF4097RELW	S	40" x 97.5"	Right	Eyebrow	6″	2″	41" x 98"
IF4097LELW	S	40" x 97.5"	Left	Eyebrow	6″	2″	41" x 98"
IF4697RELW	S	46" x 97.5"	Right	Eyebrow	6"	2″	47" x 98"
IF4697LELW	S	46" x 97.5"	Left	Eyebrow	6"	2″	47" x 98"
IF4697RELW-8	S S	46" x 97.5"	Right	Eyebrow	8″	2″	47" x 98"
IF4697LELW-8	S	46" x 97.5"	Left	Eyebrow	8″	2″	47" x 98"
IF6282RELW	D	62" x 82"	Right	Eyebrow	6"	2″	63" x 82.5"
IF6282LELW	D	62" x 82"	Left	Eyebrow	6"	2″	63" x 82.5"
IF6297RELW	D	62" x 97.5"	Right	Eyebrow	6"	2″	63" x 98"
IF6297LELW	D	62" x 97.5"	Left	Eyebrow	6″	2″	63" x 98"
IF6297RELW-8	B D	62" x 97.5"	Right	Eyebrow	8″	2″	63" x 98"
IF6297LELW-8	D	62" x 97.5"	Left	Eyebrow	8″	2″	63" x 98"
IF7497RELW	D	74" x 97.5"	Right	Eyebrow	6″	2″	75" x 98"
IF7497LELW	D	74" x 97.5"	Left	Eyebrow	6″	2″	75" x 98"



Texas Star™

From the hill country and piney woods, to rolling plains and desert-scape, the Lone Star state is a country – and a state of mind – all unto itself. Texas Star can make itself at home in the heart of any true Texan threshold.

m

Stocked in Oil Rubbed Bronze Finish and Watercube Glass.

Recommended RO (rough opening) is 1" wider and 1/2" taller than the overall unit size. Refer to "rough opening" for suggested size.

-m-





Item #	Double (D) Single (S)	Size	Hand Swing	Тор	Jamb Depth	Jamb Thickness	Rough Opening
							, ,
WS3781RSLW	S	37.5" x 81.5"	Right	Square	4 9/16"	1″	38.5″ x 82″
WS3781LSLW	S	37.5" x 81.5"	Left	Square	4 9/16"	1″	38.5" x 82"
WS4697RSLW	S	46" x 97.5"	Right	Square	6″	2″	47" x 98"
WS4697LSLW	S	46" x 97.5"	Left	Square	6″	2″	47" x 98"
WS4697RSLW-	8 S	46" x 97.5"	Right	Square	8″	2″	47" x 98"
WS4697LSLW-	8 S	46" x 97.5"	Left	Square	8″	2″	47" x 98"
WS6297RSLW	D	62" x 97.5"	Right	Square	6″	2″	63" x 98"
WS6297LSLW	D	62" x 97.5"	Left	Square	6″	2″	63" x 98"
WS7497RSLW	D	74" x 97.5"	Right	Square	6″	2″	75" x 98"
WS7497LSLW	D	74" x 97.5"	Left	Square	6″	2″	75" x 98"



Available in left or right-hand swing.




Hand-forged scrollwork.

CUSTOM DOOR PROGRAM If you can dream it, we can build it.

Choose or create your Design

Let us deliver the door of your dreams.

So where do you start? Contact Iron Doors Unlimited to find your nearest distributor and we will work to create the product of your dreams. Go to www.irondoorsunlimited.com/custom-doors and start dreaming or send us an email with your questions and design ideas to customdoors@idupro.com.







Clear - transparent, scrollwork visible

Tea Glass - transparent, non-opaque glass tinted the color of tea. No privacy.

Watercube Glass - dimensional with pattern of large water drops. Some privacy.

Rain Glass – dimensional with rain in the window pattern. Some privacy.





Sandblast - opaque, frosted appearance. Privacy glass.

Envision a custom door dramatically transforming the entrance to your home.



from inside. No privacy.

Choose your Glass

CUSTOM DOOR PROGRAM If you can dream it, we can build it.

Choose your Finish



Oil Rubbed Bronze – in stock and by far, our most popular finish. Richly dark with subtle bronze tones.



Bronze – dramatically bronze bright finish.



Silver Pewter – classically cool "steel-grey" palette.



Antique Copper – rich, vibrant, warm background with brighter copper tones pattern.



Matte Black – richly black with no shine.

Custom Doors Ship in 12-16 weeks


Enter the possibilities of crossing an extraordinary new threshold in elegance for your home. Our Custom Door Group can take your dreams and quickly turn them into a reality with fast CAD turnaround. What's your style? New construction or remodeling? Custom design, unique configuration or non-standard size? Transoms, wine cellars, sidelights, French doors, pantry doors, matching side entry doors. We can create your vision or adopt an In Stock design to any shape, configuration, or size needed.

-m-

Screens available as a custom door order.

Some of our completed custom door projects below represent customers' ideas brought to life by Iron Doors Unlimited.





"Your doors set us apart from any other builder here. We love the finished look of our homes with IDU doors."

Custom home builder, WA.

Our mission is to make iron doors an affordable reality for the dream homes of more American families. See more styles at IronDoorsUnlimited.com

Iron Door Handles

Iron Doors Unlimited offers our customers a full hardware line, including premier national brands such as Emtek[®] and Weslock[®].







Iron doors require handles that fit a 2" thick door slab. Customers can choose from a complete selection of monolithic and sectional handlesets in Oil Rubbed Bronze and Matte Black to beautifully complement our iron doors.



To see our full gallery of In Stock doors and handles, go to www.IronDoorsUnlimited.com

60



